









# Stucco decoration across Europe Introduction to a technical reading of a stucco work

Mendrisio 24<sup>th</sup> April 2023 ALBERTO FELICI – GIOVANNI NICOLI





# STUCCO IS AN EASILY MOLDABLE MATERIAL ABLE TO TAKE STABLE SHAPE AFTER APPLICATION, PROCESSING AND HARDENING.

This term refers to a very wide range of material







- STUCCO FORTE or "alla romana"
- SCAGLIOLA o MESCHIA
- STUCCO LUSTRO
- PIETRA ARTIFICIALE ROMAN CEMENT
- PLASTER MODELS GESSI





#### STUCCO FORTE or "alla romana"


Composed of a mixture of inorganic binders (mainly lime with the addition of calcined gypsum), various kinds of aggregates (sand, marble powder, pozzolana or brick powder) and organic additives. The modeling is obtained from the superposition of different layers for thickness, composition and type of processing. The plastic decorations could be carried out on site or off site or a combination of the two. Stuccoes require support of various kinds.













Bissone, Oratorio di San Rocco, Santo Vescovo, facciata



#### Constituent materials

- Binders: lime
- additives
- aggregates
- supporting structures and armatures





The mix is essentially made up of a binder, one or more aggregates and possible additives to modify the performance of the mix.

The main binders are lime and gypsum, alone or mixed in different proportions.

We talk about stucco forte or "alla romana" when the binder is mainly lime.



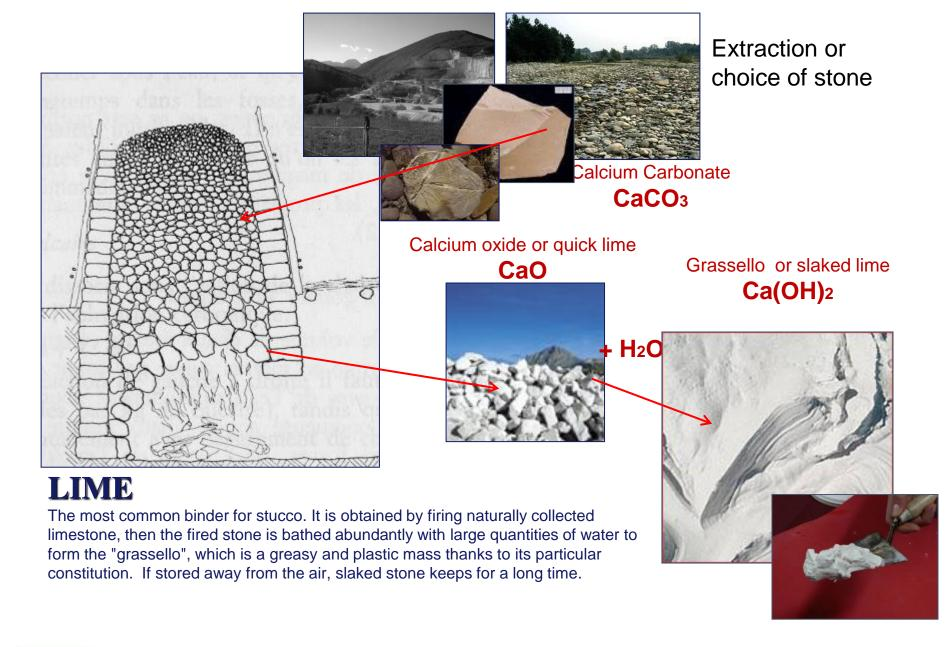






#### The Binders: the lime

- Lime is the result of a production process, whereby calcium carbonate rock is collected in nature and then cooked (1050° -1150° C) and quenched with excess water to obtain slaked lime. The attention paid to these stages determines the quality of the binder, i.e. the presence or absence of overcooked or unhydrated lime (coke).
- It must be mixed with the aggregates to compensate for the large shrinkage due to water loss with drying.
- The setting of the (aerial) lime occurs by carbonation in the air through which the calcium carbonate of the starting rock is reformed.



#### AGGREGATES

They are essentially used to give body to the mixture in order to be able to r each certain thicknesses when installing the material. They are particularly important when the binder is lime, in order to compensate for the shrinkage caused by drying, and less important in the case of gypsum when it is used alone, although in this case too they could be used to facilitate and speed up the laying of large thicknesses.






The most frequent aggregates: SAND, POZZOLANZA, PUMICE, COCCIOPESTO, TUFO, GESSO, MARBLE POWDER, CALCITE, QUARTZ, TRAVERTINO.



## The use of gypsum as a binder or additive





#### MIXTURE ADDITIVES


- By adding various substances to the mixture, the plasterers tended to improve its workability (by reducing the amount of water required) and to lengthen the modelling time or, conversely, to reduce the setting time, giving the dry mixture greater mechanical resistance and water repellence.
- The mixture had to have the characteristic of remaining in the shape given by the application in situ, without deforming due to its own weight, and at the same time preserve the mouldability necessary for the different shapes.



- •Supporting structure: composed of bricks and/or stones, it is the first layer on which subsequent layers are applied.
- •Supporting framework: made of iron, wood or bamboo canes, it is necessary to support the volume of the sculpture
- •Anchorage: the element that connects the model to the wall structure, normally made of iron, more rarely of stone or wood.
- •mortar support: this is a mixture of lime with the addition of gypsum and non-selected aggregates. Applied in several layers, it can reach considerable thicknesses, up to several centimetres.
- •Finishing mortar: this is the last layer, its thickness does not exceed a few millimetres and it is composed of lime and fine aggregates.
- •Finishing: consisting of a lime paint, it can be polychrome or composed of metal foils.



### Supporting structure

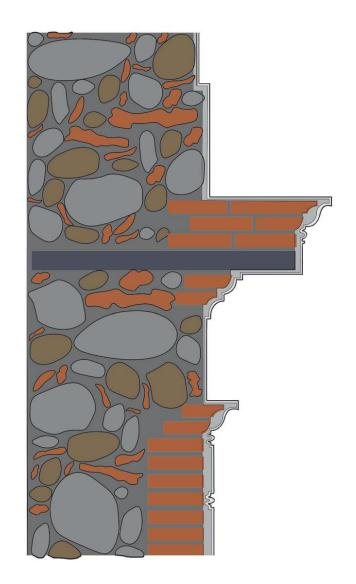


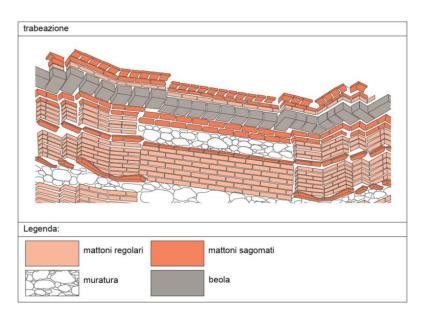


















Cavallasca, Oratorio S. Carlo degli Imbonati, Agostino Silva, 1669-75, Shaped brick of the pilaster base




- •Supporting structure: composed of bricks and/or stones, it is the first layer on which subsequent layers are applied.
- •Supporting framework: made of iron, wood or bamboo canes, it is necessary to support the volume of the sculpture
- •Anchorage: the element that connects the model to the wall structure, normally made of iron, more rarely of stone or wood.
- •mortar support: this is a mixture of lime with the addition of gypsum and non-selected aggregates. Applied in several layers, it can reach considerable thicknesses, up to several centimetres.
- •Finishing mortar: this is the last layer, its thickness does not exceed a few millimetres and it is composed of lime and fine aggregates.
- •Finishing: consisting of a lime paint, it can be polychrome or composed of metal foils.






























The use of reinforcements made of different sized iron wire can be seen in the ribbons connecting the volutes of the Ionic capitals with the central fruit festoon, a small bundle consisting of four or five iron wires was used.













- •Supporting structure: composed of bricks and/or stones, it is the first layer on which subsequent layers are applied.
- •Supporting framework: made of iron, wood or bamboo canes, it is necessary to support the volume of the sculpture
- •Anchorage: the element that connects the model to the wall structure, normally made of iron, more rarely of stone or wood.
- •mortar support: this is a mixture of lime with the addition of gypsum and non-selected aggregates. Applied in several layers, it can reach considerable thicknesses, up to several centimetres.
- •Finishing mortar: this is the last layer, its thickness does not exceed a few millimetres and it is composed of lime and fine aggregates.
- •Finishing: consisting of a lime paint, it can be polychrome or composed of metal foils.





#### **ANCHOR NAILS**





**Anchors** 







- •Supporting structure: composed of bricks and/or stones, it is the first layer on which subsequent layers are applied.
- •Supporting framework: made of iron, wood or bamboo canes, it is necessary to support the volume of the sculpture
- Anchorage: the element that connects the model to the wall structure, normally made of iron, more rarely of stone or wood.
- •Mortar support: this is a mixture of lime with the addition of gypsum and non-selected aggregates. Applied in several layers, it can reach considerable thicknesses, up to several centimetres.
- •Finishing mortar: this is the last layer, its thickness does not exceed a few millimetres and it is composed of lime and fine aggregates.
- •Finishing: consisting of a lime paint, it can be polychrome or composed of metal foils.











- •Supporting structure: composed of bricks and/or stones, it is the first layer on which subsequent layers are applied.
- •Supporting framework: made of iron, wood or bamboo canes, it is necessary to support the volume of the sculpture
- •Anchorage: the element that connects the model to the wall structure, normally made of iron, more rarely of stone or wood.
- •Mortar support: this is a mixture of lime with the addition of gypsum and non-selected aggregates. Applied in several layers, it can reach considerable thicknesses, up to several centimetres.
- •Finishing mortar: this is the last layer, its thickness does not exceed a few millimetres and it is composed of lime and fine aggregates.
- •Finishing: consisting of a lime paint, it can be polychrome or composed of metal foils.



















# **TOOLS**

































#### SUPPORTS, FRAMEWORKS, ANCHORS AND MORTARS

- •Supporting structure: composed of bricks and/or stones, it is the first layer on which subsequent layers are applied.
- •Supporting framework: made of iron, wood or bamboo canes, it is necessary to support the volume of the sculpture
- •Anchorage: the element that connects the model to the wall structure, normally made of iron, more rarely of stone or wood.
- •Mortar support: this is a mixture of lime with the addition of gypsum and non-selected aggregates. Applied in several layers, it can reach considerable thicknesses, up to several centimetres.
- •Finishing mortar: this is the last layer, its thickness does not exceed a few millimetres and it is composed of lime and fine aggregates.
- •Finishing: consisting of a lime paint, it can be polychrome or composed of metal foils.




# Limewash as a finishing











Domaso, cappella dei SS. Antonio Abate e Francesco, Agostino Silva



Castione Andevenno , cappella di San Carlo, Alessandro Casella



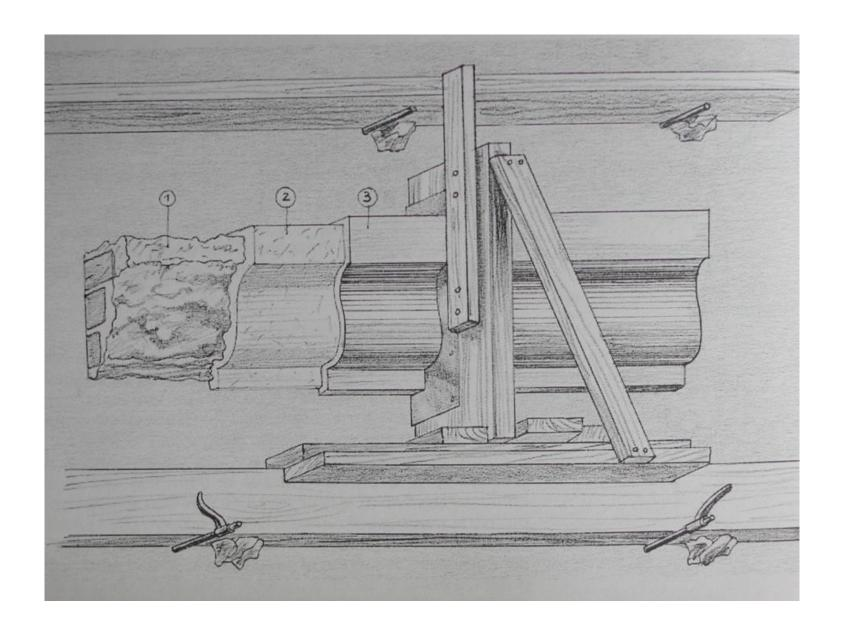






## MAKING FRAMES

















The Art of Stucco. From general recipes to the reality of Italian Switzerland in the 17th century






The Art of Stucco. From general recipes to the reality of Italian Switzerland in the 17th century





Riva San Vitale, Chiesa di Santa Croce, dettaglio della navata centrale































#### Deterioration phenomena









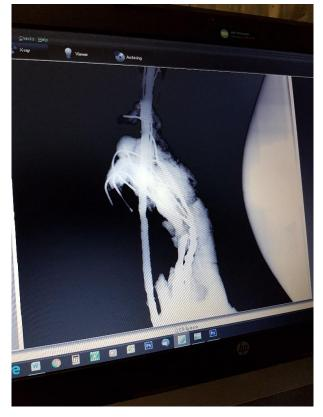




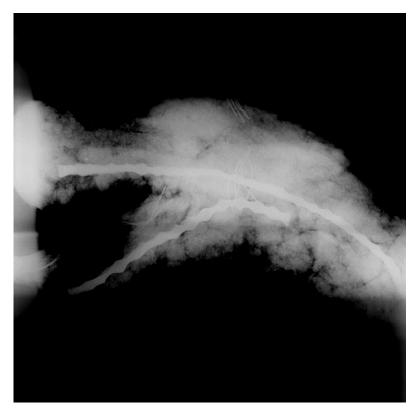




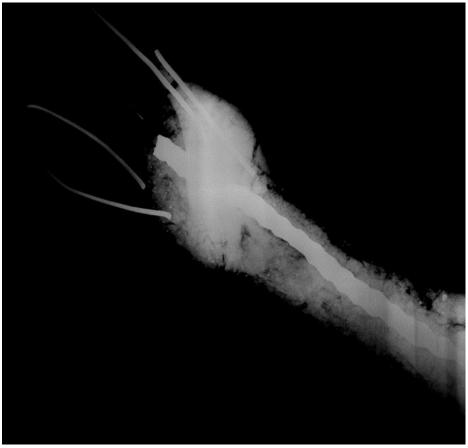






























Thank you for your attention

